

EST. 2012



HARLOW Dried Flowers Chandelier

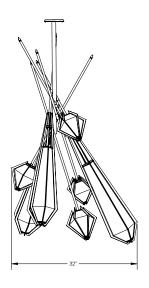
Blackened Steel & Alabaster White

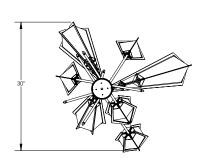
Elegant sculptural light fixture inspired by jewelry design featuring a mold blown glass gem in a chic metallic setting.

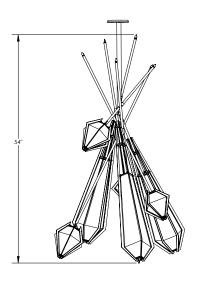
Harlow is available in various color ways, and held in a metallic frame referencing a prong setting, the blown glass makes for a beautiful diffuser of soft light, while the prong inspired hardware adds glamour to each fixture.

All Gabriel Scott pieces are handmade in Canada.









SPECIFICATIONS

Standard Finishes:

Blown Glass: Alabaster White or Smoked Gray

Metal: Blackened Steel, Satin Nickel, Satin Brass, Satin Copper or Satin Bronze

Specifications:

Dimensions: 32" x 30" x 54" H + Stem

81 cm x 76 cm x 137 cm H + Stem

Weight: 75 lbs / 34 kg

Light Source: 12V 6 Watt LED (included)

LED Drivers: E60R12DC - 120V

UVC1250TD - 220V

Standard Lead time: 12 - 14 weeks

Stems & Canopies:

Standard Stem Lengths: 6", 12", 18" or 24"

15 cm, 31 cm, 46 cm or 61 cm

Additional Stem Lengths: 30", 36", 42" or 48"

 $76~cm, 91~cm, 107~cm~or~122~cm \\ \hbox{ (up-charge applies)}$

Standard Canopy: $5" \times 0.5" / 12 \text{ cm} \times 1.3 \text{ cm}$

Deep Canopy: Dimensions on request.

Custom finishes available upon inquiry.

Made and assembled in Canada. Item is UL & CE listed.

STANDARD FINISHES

Blown Glass:







Alabaster White

Smoked Gray

Metal:





Blackened Steel

Satin Nickel





Satin Brass

Satin Copper



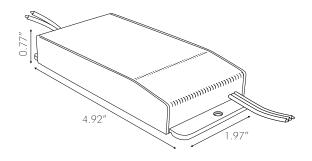
Satin Bronze



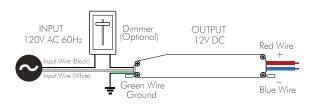
LED DRIVER

E60R12DC - 120V

Magnitude's E60R12DC dimmable voltage LED driver is class 2 rated and designed to operate with any standard MLV/ Incandescent TRIAC (Leading edge) dimmer switch. The driver's low prole aluminum case makes it the perfect choice for under cabinet lights, tape lights and various LED fixtures. Our electrical specifiwcation includes Auto Reset, over current and short circuit protection. Efficiency of 90% and higher allows the driver to operate at low temperatures.







*For smooth dimming 8W minimum load is required

Features:

- Dimmable with any standard MLV/Incandescent
- TRIAC- (Leading edge) dimmer switch
- Dim down to 1%
- Super compact ALUMINUM CASE.
- Class 2
- UL 8750
- IP67 Withstands wet and salty conditions.
- Auto-Reset Protection for short circuits & over-voltage.
- FCC 15 part 2

Specifications:

Max Load60WInput Voltage120V ACInput Current at Max Load0.61 AOutput Voltage12V DCOutput Current at Max load5APower Factor0.95Efficiency> 90 %

Operating Temp. -20c ~ 70c (-4F ~ 158F)

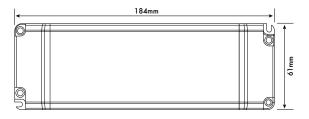
Overcurrent Yes
Over temperature Yes
Open circuit protection Yes
Input Wires (White / Black) 18 AWG
Output Wires (Red / Black) 14 AWG
Weight 255g


Dimensions (inches) $4.92^{\circ} \times 1.97^{\circ} \times 0.77^{\circ}$ Dimensions (cm) $12.5 \text{ cm} \times 5 \text{ cm} \times 1.95 \text{ cm}$



LED DRIVER

UVC1250TD - 220V





Features:

- Constant voltage output
- Fully isolated
- Short circuit, over current and over voltage protection up to 80% efficient.
- · Fire resistant plastic cover
- Compatible with leading and trailing edge dimmers
- 20 ~ 100% Dimming Load and Dimming range
- Mains dimmable
- Screw terminals
- IP44 design for indoor use
- 2 years warranty

Specifications:

Efficiency (TYP.)

Part Code UVC1250TD UVC2450TD

220V ~ 240VAC Voltage 50-60 Hz Frequency Current 0.4A Inrush Current <2.5A Power Factor 0.95 Load Voltage 12V No Load Voltage 12V Current 4.16A 50W Power Power Factor >0.95

Over Load Auto-recovery
Short Circuit Auto-recovery
Over Voltage Auto-recovery
Operating Temperature -20 ~ +50°C
Storage Temperature -40 ~ +70°C
Relative Humidity 5 ~ 95%

Lifetime 50K hrs at TC max (85°C)
Connections Screw terminal on I/P & O/P

>80%

Weight 200g

Dimensions (inches) 7.2" \times 2.4" \times 1.25" Dimensions (cm) 18.4 cm \times 6 cm \times 3.2 cm

